## T. ROWE PRICE INSIGHTS

ON GLOBAL FIXED INCOME



# Navigating Fallen Angels in the Post-Coronavirus Landscape

Uncertainty means investors should proceed with caution.

November 2020

#### **KEY INSIGHTS**

- Investment-grade bonds downgraded to junk, known as fallen angels, have become a prevalent part of the credit landscape due to the coronavirus crisis.
- While unprecedented monetary easing and evidence from history suggest fallen angels could perform well, potential pitfalls ahead call for caution.
- Headwinds, including a second coronavirus wave and the shape of the economic recovery, mean investors should tread diligently rather than just follow trends.

he coronavirus pandemic led to the shuttering of wide parts of economies worldwide, and while many countries and companies have reopened or are reopening cautiously, the impact this has had on credit is apparent. The first half

of the year was littered with record numbers of closures, defaults, and ratings downgrades. This has included a record amount of debt downgraded from investment grade to junk so-called "fallen angel" bonds.



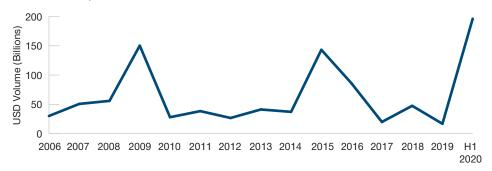
**David Stanley**Portfolio Manager, Fixed Income



Steve Boothe Head of Global Investment-Grade Credit

## **An Unprecedented Year of Fallen Angels**

(Fig. 1) The first half of 2020 already broke the record for fallen angels (by dollar amount)



As of June 30, 2020. U.S.-dollar denominated universe. Source: J.P. Morgan Chase (see Additional Disclosure). Sectors we consider overly COVID-sensitive and would look to avoid include airlines, transportation, and retail real estate investment trusts.

David StanleyPortfolio Manager, Fixed Income

At first glance, one could think of this as an opportune time to jump on these downgrades, given their historical tendency to relatively outperform. However, the unparalleled market environment and uncertain times ahead mean investors should take stock before trying to take advantage.

## A Record-Breaking Amount of Fallen Angel Debt

While fallen angels—the term used to describe bonds that initially received investment-grade credit ratings on issuance but have subsequently been downgraded to sub-investment grade are not a new phenomenon, the scale of the downgrades seen in the first half of 2020 dwarfs what we've seen previously. March saw more than USD 90 billion in downgrades from investment grade, nearly twice as much as the previous monthly record of USD 48 billion in 2005. By the end of June, 2020 had already seen the highest number of fallen angels by dollar amount on record, with some USD 197 billion.

Cyclical industries in particular, such as transportation and energy, have been hit hard. Even household names have not been spared, with carmaker Ford seeing its USD 36 billion debt pile consigned to high yield in March.

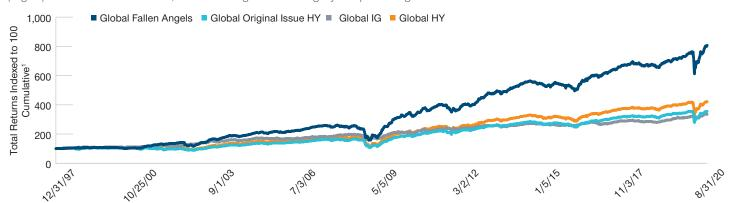
## **History Suggests the Time Is Now**

Viewed from a historical perspective, this surge in fallen angel volume could provide an opportunity for investors operating in the investment-grade and high yield spaces. Fallen angel securities tended to outperform those other two fixed income asset classes over the last two decades. According to T. Rowe Price research, fallen angels globally have outperformed investment-grade and high yield counterparts by around 3% or more on an annualized basis since 1998.1

This dynamic is the result of the forced and reactionary selling that fallen angels face when downgraded. Once a bond slips out of the investment-grade universe, some vehicles, such as passive investment-grade exchange-traded funds (ETFs), will be forced to sell those securities. The bonds are also likely to face reactionary selling as well from investors spooked by a downgrade, further depressing their price. For active managers, this provides an opportunity to pick up otherwise healthy credits that have been discounted due to a downgrade.

## Fallen Angels Have Outperformed Since the Global Financial Crisis

(Fig. 2) On a total return basis, investment-grade and high yield peers lag behind



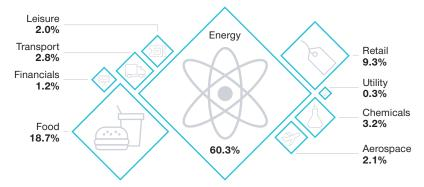
Past performance is not a reliable indicator of future performance.

As of August 31, 2020.

<sup>&</sup>lt;sup>1</sup> Cumulative/annual returns calculated from daily Bloomberg data. Indices used for reference: Global Fallen Angels = ICE BofA Global Fallen Angel High Yield Index, Global Original Issue HY = ICE BofA Global Original Issue High Yield Index, Global IG = ICE BofA Global Corporate Index, Global HY = ICE BofA Global High Yield Index. Source: T. Rowe Price research.

# The Energy Sector Dominates the Fallen Angel Landscape This Year

(Fig. 3) Cyclical industry credits in particular have suffered due to the coronavirus worldwide



As of June 30, 2020.

Source: T. Rowe Price research. USD-denominated fallen angels.

To benefit from the new set of fallen angels, however, it is not wise to blindly purchase bonds and expect a rising tide to lift all boats.

## - Steve Boothe

Head of Global Investment-Grade Credit

# **Unprecedented Easing Provides Further Support**

While historical analysis may provide support for fallen angel-filled markets, there are features of the current market environment that could further boost fallen angel bonds. The most apparent has been the unprecedented wave of support from major central banks, both in terms of its depth and breadth. As well as cutting rates and initiating asset purchase programs, some institutions have targeted fallen angels directly. In particular, the Federal Reserve announced in April that it would begin to buy corporate bonds in the high yield segment if they have been downgraded from investment grade owing to coronavirus-induced problems. A month later, the Fed began purchases of corporate bond ETFs. The European Central Bank, meanwhile, has said that it would accept debt downgraded to junk after April as collateral from banks in return for its ultra-cheap loans; however, this is not yet included in its bond-buying program. While the ceiling of individual performance will be driven by a bond's fundamentals, this broad-based support of the downgraded corporate market should help limit the potential for fallen angels to lose further value.

## Fresh Outbreak, Slow Recovery Could Clip Their Wings

To benefit from the new set of fallen angels, however, it is not wise to blindly purchase bonds and expect a rising tide to lift all boats. A number of potential pitfalls lie ahead:

## Slow Economic Recovery: For

instance, spread-tightening expectations are intertwined with a quick rebound of the global economy post-coronavirus. Should the recovery be slower than expected, the risk of higher default rates among the asset class increases.

## **Further Coronavirus Impacts:**

Reemerging concerns over fresh coronavirus outbreaks, and the reintroduction of stricter measures to mitigate them, could stress fallen angel bonds further.

With these headwinds in mind, it is vital that investors navigate these challenges with rigorous security selection. In particular, this includes recognizing which sectors are more at risk and potentially more vulnerable to a second spike. So far, for example, many cyclical industries have borne the brunt of the pain from the coronavirus, with industries such as transportation,

energy, leisure, and retail making up 75% of fallen angels. Overall, we anticipate that USD 300 billion worth of non-financial investment grade issuers' debt could be downgraded to junk by the end of 2020. In our view, sectors we consider overly COVID-sensitive and would look to avoid include airlines, transportation, and retail real estate investment trusts.

We are hopefully past the worst of the coronavirus pandemic. However, for financial markets, corporate credits, and investors, the road ahead is still a long one as the shape of a recovery takes form. Investors need to operate diligently in an environment where credit is by no means certain, rather than simply trust that history can repeat itself when it comes to fallen angels.

The specific securities identified and described are for informational purposes only and do not represent recommendations.

### **Additional Disclosure**

Information has been obtained from sources believed to be reliable but J.P. Morgan does not warrant its completeness or accuracy. The index is used with permission. The Index may not be copied, used, or distributed without J.P. Morgan's prior written approval. Copyright © 2020, J.P. Morgan Chase & Co. All rights reserved.

#### INVEST WITH CONFIDENCES

T. Rowe Price focuses on delivering investment management excellence that investors can rely on—now and over the long term.

## T.RowePrice®

#### **Important Information**

This material is being furnished for general informational and/or marketing purposes only. The material does not constitute or undertake to give advice of any nature, including fiduciary investment advice, nor is it intended to serve as the primary basis for an investment decision. Prospective investors are recommended to seek independent legal, financial and tax advice before making any investment decision. T. Rowe Price group of companies including T. Rowe Price Associates, Inc. and/or its affiliates receive revenue from T. Rowe Price investment products and services. Past performance is not a reliable indicator of future performance. The value of an investment and any income from it can go down as well as up. Investors may get back less than the amount invested.

The material does not constitute a distribution, an offer, an invitation, a personal or general recommendation or solicitation to sell or buy any securities in any jurisdiction or to conduct any particular investment activity. The material has not been reviewed by any regulatory authority in any jurisdiction.

Information and opinions presented have been obtained or derived from sources believed to be reliable and current; however, we cannot guarantee the sources' accuracy or completeness. There is no guarantee that any forecasts made will come to pass. The views contained herein are as of the date written and are subject to change without notice; these views may differ from those of other T. Rowe Price group companies and/or associates. Under no circumstances should the material, in whole or in part, be copied or redistributed without consent from T. Rowe Price.

The material is not intended for use by persons in jurisdictions which prohibit or restrict the distribution of the material and in certain countries the material is provided upon specific request. It is not intended for distribution to retail investors in any jurisdiction.

Australia—Issued in Australia by T. Rowe Price Australia Limited (ABN: 13 620 668 895 and AFSL: 503741), Level 50, Governor Phillip Tower, 1 Farrer Place, Suite 50B, Sydney, NSW 2000, Australia. For Wholesale Clients only.

**Brunei**—This material can only be delivered to certain specific institutional investors for informational purpose upon request only. The strategy and/or any products associated with the strategy has not been authorised for distribution in Brunei. No distribution of this material to any member of the public in Brunei is permitted.

Canada—Issued in Canada by T. Rowe Price (Canada), Inc. T. Rowe Price (Canada), Inc.'s investment management services are only available to Accredited Investors as defined under National Instrument 45-106. T. Rowe Price (Canada), Inc. enters into written delegation agreements with affiliates to provide investment management services.

China—This material is provided to specific qualified domestic institutional investor or sovereign wealth fund on a one-on-one basis. No invitation to offer, or offer for, or sale of, the shares will be made in the People's Republic of China ("PRC") (which, for such purpose, does not include the Hong Kong or Macau Special Administrative Regions or Taiwan) or by any means that would be deemed public under the laws of the PRC. The information relating to the strategy contained in this material has not been submitted to or approved by the China Securities Regulatory Commission or any other relevant governmental authority in the PRC. The strategy and/or any product associated with the strategy may only be offered or sold to investors in the PRC that are expressly authorized under the laws and regulations of the PRC to buy and sell securities denominated in a currency other than the Renminbi (or RMB), which is the official currency of the PRC. Potential investors who are resident in the PRC are responsible for obtaining the required approvals from all relevant government authorities in the PRC, including, but not limited to, the State Administration of Foreign Exchange, before purchasing the shares. This document further does not constitute any securities or investment advice to citizens of the PRC, or nationals with permanent residence in the PRC, or to any corporation, partnership, or other entity incorporated or established in the PRC.

**DIFC**—Issued in the Dubai International Financial Centre by T. Rowe Price International Ltd. This material is communicated on behalf of T. Rowe Price International Ltd. by its representative office which is regulated by the Dubai Financial Services Authority. For Professional Clients only.

**EEA ex-UK**—Unless indicated otherwise this material is issued and approved by T. Rowe Price (Luxembourg) Management S.à r.I. 35 Boulevard du Prince Henri L-1724 Luxembourg which is authorised and regulated by the Luxembourg Commission de Surveillance du Secteur Financier. For Professional Clients only.

Hong Kong—Issued in Hong Kong by T. Rowe Price Hong Kong Limited, 6/F, Chater House, 8 Connaught Road Central, Hong Kong. T. Rowe Price Hong Kong Limited is licensed and regulated by the Securities & Futures Commission. For Professional Investors only.

Indonesia—This material is intended to be used only by the designated recipient to whom T. Rowe Price delivered; it is for institutional use only. Under no circumstances should the material, in whole or in part, be copied, redistributed or shared, in any medium, without prior written consent from T. Rowe Price. No distribution of this material to members of the public in any jurisdiction is permitted.

**Korea**—This material is intended only to Qualified Professional Investors upon specific and unsolicited request and may not be reproduced in whole or in part nor can they be transmitted to any other person in the Republic of Korea.

Malaysia—This material can only be delivered to specific institutional investor upon specific and unsolicited request. The strategy and/or any products associated with the strategy has not been authorised for distribution in Malaysia. This material is solely for institutional use and for informational purposes only. This material does not provide investment advice or an offering to make, or an inducement or attempted inducement of any person to enter into or to offer to enter into, an agreement for or with a view to acquiring, disposing of, subscribing for or underwriting securities. Nothing in this material shall be considered a making available of, solicitation to buy, an offering for subscription or purchase or an invitation to subscribe for or purchase any securities, or any other product or service, to any person in any jurisdiction where such offer, solicitation, purchase or sale would be unlawful under the laws of Malaysia.

New Zealand—Issued in New Zealand by T. Rowe Price Australia Limited (ABN: 13 620 668 895 and AFSL: 503741), Level 50, Governor Phillip Tower, 1 Farrer Place, Suite 50B, Sydney, NSW 2000, Australia. No Interests are offered to the public. Accordingly, the Interests may not, directly or indirectly, be offered, sold or delivered in New Zealand, nor may any offering document or advertisement in relation to any offer of the Interests be distributed in New Zealand, other than in circumstances where there is no contravention of the Financial Markets Conduct Act 2013.

Philippines—THE STRATEGY AND/ OR ANY SECURITIES ASSOCIATED WITH THE STRATEGY BEING OFFERED OR SOLD HEREIN HAVE NOT BEEN REGISTERED WITH THE SECURITIES AND EXCHANGE COMMISSION UNDER THE SECURITIES REGULATION CODE. ANY FUTURE OFFER OR SALE OF THE STRATEGY AND/ OR ANY SECURITIES IS SUBJECT TO REGISTRATION REQUIREMENTS UNDER THE CODE, UNLESS SUCH OFFER OR SALE QUALIFIES AS AN EXEMPT TRANSACTION.

Singapore—Issued in Singapore by T. Rowe Price Singapore Private Ltd., No. 501 Orchard Rd, #10-02 Wheelock Place, Singapore 238880. T. Rowe Price Singapore Private Ltd. is licensed and regulated by the Monetary Authority of Singapore. For Institutional and Accredited Investors only.

South Africa—T. Rowe Price International Ltd ("TRPIL") is an authorised financial services provider under the Financial Advisory and Intermediary Services Act, 2002 (FSP Licence Number 31935), authorised to provide "intermediary services" to South African investors.

Switzerland—Issued in Switzerland by T. Rowe Price (Switzerland) GmbH, Talstrasse 65, 6th Floor, 8001 Zurich, Switzerland. For Qualified Investors only.

**Taiwan**—This does not provide investment advice or recommendations. Nothing in this material shall be considered a solicitation to buy, or an offer to sell, a security, or any other product or service, to any person in the Republic of China.

**Thailand**—This material has not been and will not be filed with or approved by the Securities Exchange Commission of Thailand or any other regulatory authority in Thailand. The material is provided solely to "institutional investors" as defined under relevant Thai laws and regulations. No distribution of this material to any member of the public in Thailand is permitted. Nothing in this material shall be considered a provision of service, or a solicitation to buy, or an offer to sell, a security, or any other product or service, to any person where such provision, offer, solicitation, purchase or sale would be unlawful under relevant Thai laws and regulations.

**UK**—This material is issued and approved by T. Rowe Price International Ltd, 60 Queen Victoria Street, London, EC4N 4TZ which is authorised and regulated by the UK Financial Conduct Authority. For Professional Clients only.

**USA**—Issued in the USA by T. Rowe Price Associates, Inc., 100 East Pratt Street, Baltimore, MD, 21202, which is regulated by the U.S. Securities and Exchange Commission. For Institutional Investors only.

© 2020 T. Rowe Price. All rights reserved. T. ROWE PRICE, INVEST WITH CONFIDENCE, and the bighorn sheep design are, collectively and/or apart, trademarks or registered trademarks of T. Rowe Price Group, Inc.